SEE ALSO OUR FIREPLACE BROCHURE'S







FIREPLACE WORKS

Normacot Road • Longton • Stoke-on-Trent • Staffordshire • ST3 1PN

Tel: +(44) 01782 319 350 • Fax: +(44) 01782 593 479 • Email: sales@oerfireplaces.com

www.oerfireplaces.com















WELCOME TO OLDE ENGLANDE REPRODUCTIONS LATEST COLLECTION OF MULTI-FUEL AND GAS STOVES

Our range of British manufactured multi-fuel stoves are designed to offer you a comprehensive choice. All models are approved for use in smoke control areas and have received DEFRA'S recommendation for exemption from the clean air act 1993.

All models carry the independently tested CE approval BS EN 13240.

Our stoves are manufactured by a British company which has a history of stove production dating back to the early 1800's.

OER (Olde Englande Reproductions Ltd) have been part of the fireplace and fire industry for over 30 years and have a wealth of experience in design and manufacturing and this expertise was used to launch our new collection of stoves.





QUALITY • EXCLUSIVITY • RELIABILITY

If you require even more choice then please visit our website

www.oerfireplaces.com

Contact **sales@oerfireplaces.com** for your nearest OER approved stockist





Every OER stove carries the piece of mind of a 7 year guarantee against material and manufacturing defects on the stove body. Cast iron parts are guaranteed for 2 years and consumable components and glass parts are guaranteed for 1 year against material and manufacturing defects subject to the terms and conditions as specified in the guarantee document supplied with the product.





contents

OER 5 multi-fuel stove	PAGE	4
OER 5 with high & low leg options	PAGE	5
OER 7 multi-fuel stove	PAGE	6
OER 7 with high & low leg options	PAGE	7
OER 7 with enamel door	PAGE	8
OER double sided multi stove	PAGE	11
OER 5 & OER 7 multi-fuel stove	PAGE	12
OER balanced flue gas stove	PAGE	13
OER gas stove	PAGE	14-15
Tiled and brick chambers	PAGE	16-18
OER Hearths	PAGE	19
OER collection of beams	PAGE	20-21
Technical Specifications	PAGE	22-23







All OER multfuel stoves carry an independently tested CE Approval to standard BS EN 13240 and are so efficient and clean burning they have received DEFRA'S recommendation for exemption from the Clean Air Act 1993.

OER stoves which carry this symbol can be used in Smoke Control Area when burning wood, as well as authorised smokeless fuels. They can also be used in smoke free zones in the Republic of Ireland when burning wood or peat briquettes.

Do I live in a smoke control area? Many large towns and cities in the UK are designated smoke control areas. To find out if you are located in one of these areas please contact the Environmental Health & Protection Department of your local Authority. For contact information visit www.direct.gov.uk





OCT 5 MULTI-FUEL STOVE

shown with the grey Cheltenham suite and ash chamber

FEATURES

OPTIONAL EXTRAS





STANDARD BLACK

OCT 5 MULTI-FUEL STOVE

with high and low leg options

OPTIONAL EXTRAS

- Enamel doors
- Leg heights

To stay cool the removable magnetic handle should be removed when the appliance is burning.













Shown with soft white enamel door



Shown with grey enamel door





OCY 7 MULTI-FUEL STOVE

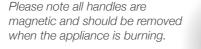
shown with solid Walnut Kensington and Ivory chiselled chamber

FEATURES

- Top or rear flue
- Over 75% efficiency
- Large window
- Reliable steel body & cast door combination Please note all handles are
- Suitable for use in smoke control area
- Clean glass air wash system
- Maximum heat output 6.9 kW
- Flue outlet 125mm (5")

OPTIONAL EXTRAS

- Low legs (150mm)
- High legs (300mm)
- Enamel doors
















High and low leg options



Shown with grev enamel door









oer Glenmore

Solid oak dark grey colour wash surround and mirror with chamber and OER 7 multi-fuel stove with enamel white door



SOLID FUEL FIREPLACE SUITE WINNER



shown with the solid oak Lineare

FEATURES

- Fits standard 16" X 22" fireplace openings
- Reliable steel body & cast door combination
- Up to 10 hours burn time
- 150mm (6") flue at 45 degree bend
- Suitable for use in a smoke control area
- CE Approval to standard BS EN 13229
- 4.7 kW output
- Clean glass airwash system
- Large window

OPTIONAL EXTRAS

• Enamel doors

Please note all handles are magnetic and should be removed when the appliance is burning.











Shown with the black viven lodge

NOTE: Available with or without beam. See our fireplace brochure for our full range of made to measure fireplaces.



OCT MULTI-FUEL INSET STOVE shown with the vintage lodge fireplace



OCT DOUBLE SIDED MULTI-FUEL STOVE

shown with red enamel door

oer Double Sided Multi-Fuel Stove







OPTIONAL EXTRAS









THE BLOX FIREPLACE WITH OCT 5 STOVE



THE ASH FIREPLACE WITH OCY 7 STOVE and grey enamel door



ASTORIA FIREPLACE WITH

OCT BALANCED FLUE GAS STOVE

FEATURES

- Rear flue
- 3.4kw output
- 84.2% efficiency
- Log only
- Black only
- Fully thermostatic remote





Full remote control





OCT GAS STOVE

shown with white enamel door and logs

FEATURES

- Top or rear flue
- Over 75% efficiency
- Large Window
- Reliable steel body and cast door combination
- Maximum Heat Output 3.9kw Maximum Heat Input 5.7kw
- Flame supervision device and Oxygen depletion sensor
- Fully automatic remote control with programmable timer
- Optional extra coal bed

NOTE: For rear flue refer to installation instructions





oer Gas Stove

shown with grey enamel door and coal



OET GAS STOVE

Black with logs. Shown with award winning Marseille fireplace. (See fireplace brochure for full choice)

14


OET CHAMBERS



























16

OCT HEARTHS

OET CHAMBERS






















Oer BEAMS





ROCHESTER SHELF GREY WASH RUSTIC OAK




FERMACELL LIGHT BOX

- 2 x LED Directional Lights Stainless SteelPlug Attached STD 46" (Can be cut to desired length)
- Installation 400mm Minimum above stove rocker switch
- ON/OFF Switch located on underside
- Light Box can be handed to suit
- 2.5m Cable
- Only suitable for up to 5kw stoves

Must only be installed by a suitably qualified engineer

CAIRNGORM SHELF















- PRIORY SHELF
- 2 GROSVENOR SHELF
- 3 COTTAGE BEAM
- 4 MONTROSE SHELF
- 5 EGG & DART BEAM
- 6 RUSTIC PINE BEAM
- 7 RUSTIC OAK BEAM
- 8 LINEARE SHELF
- RUSTIC FRENCH OAK ASPEN



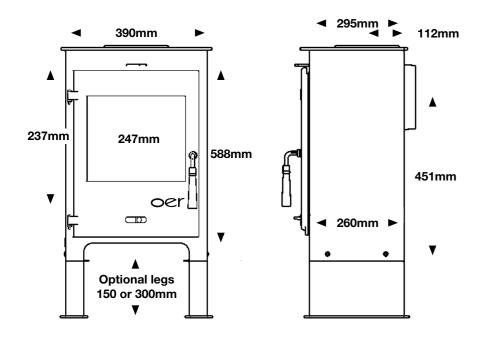
All our beams can be made to measure and are all available in our range of timbers

CHOICE OF ENAMEL DOORS AVAILABLE ON ALL OUR STOVES



TECHNICAL SPECIFICATIONS

OCT DOUBLE VISION MULTI-FUEL STOVE



OCT 5
MULTI-FUEL STOVE
with high and low leg options

